Title of the Full Paper for the LISBON Laser Symposium 2024

A. Abcde^{1,*}, C. Fghij², K. Mnopqr³

Dept. of Xxxxxxx Eeeeee, The University of Tabcd, Country
Dept. of Yyyyyyy Fffffff, The University of Wabcd, Country
Dept. of Zzzzzzz Ggggggg, The University of Yabcd, Country
*Corresponding author: email@adress.xxx.yz

Keywords: PIV processing, Micro PIV, Microfluidics, Heat transfer.

ABSTRACT

Write your abstract here in 10 pt. font with about 300-400 words. Write your abstract here in 10 pt. font with about 300-400 words. Write your abstract here in 10 pt. font with about 300-400 words. Write your abstract here in 10 pt. font with about 300-400 words. Write your abstract here in 10 pt. font with about 300-400 words. Write your abstract here in 10 pt. font with about 300-400 words. Write your abstract here in 10 pt. font with about 300-400 words. Write your abstract here in 10 pt. font with about 300-400 words. Write your abstract here in 10 pt. font with about 300-400 words. Write your abstract here in 10 pt. font with about 300-400 words.

1. Introduction

This is the template to prepare the full paper manuscript for the 21st International Symposium on Applications of Laser and Imaging Techniques to Fluid Mechanics. Please follow the guidelines given below:

- Page size format is a 4:3 Aspect Ratio (280 $mm \times 210 \ mm$). There is no limit for the total number of pages.
- Do not abbreviate the first and last names. Only the middle names can be written with initials.
- Use the template supplied and do not make your own LATEXFile in any other format.
- In Equations, use the appropriate LaTeXenvironment. Here is an example:

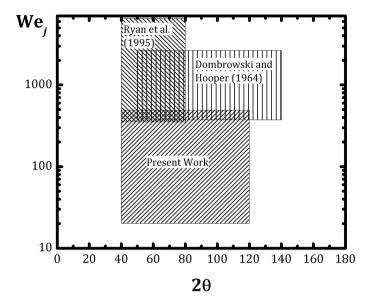


Figure 1. Example of a figure. Caption in Arial, font size 8, centred, Figure and figure number bold. Spacing before caption is 6 pt.

$$r_k \frac{DV_k}{Dt} = -\tilde{N}P_k + \tilde{N} \times t_k + r_k g \tag{1}$$

and we recommend the use of labels for all sections, subsections, equations, figures, tables, etc., for easy reference. For example, as in Eq. (1) or Fig. 1. Also, we recommend you add new equations, figures or tables by copy-pasting previous code, and do not forget to change the labels.

If you need to force the positioning of a figure use [H] instead of [htbp].

This is a manuscript version for LaTeX.

2. Submission of the paper manuscript

Upload the abstract up to **June 1st, 2024** at the site through your account following 2 simple steps.

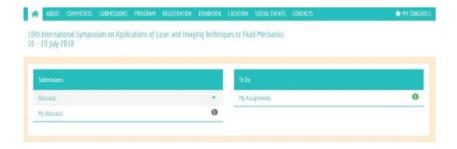


Figure 2. Step 1. Access the "My Assignments" area, which opens after acceptance.

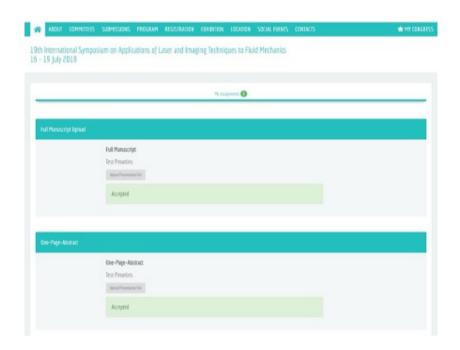


Figure 3. Step 2. Upload the "Full Manuscript" and the "One-Page Abstract" in their corresponding fields.

Please avoid sending the paper by e-mail and do it only if absolutely necessary. If you have any questions, send an e-mail to publications@lisbon-lasersymposium.org.

3. Permissions

You are responsible for making sure that you have the right to publish everything in your paper. If you use material from a copyrighted source, you may need to get permission from the copyright holder. You need to seek permission to use a figure or table if it has not been changed in any substantive way from the original or if it does not plot or compile data readily available to anyone. You need to seek permission to quote material if you use it in a way competitive with the original material, that is, if your use of the material will harm the rights of the original publisher and/or author. This criterion holds true regardless of the length of the quote. If quoted material will not be used competitively, you need only cite the original source. Please consult your own legal adviser if you have any questions about what may need permission.

Please use SI units in all text, figures and tables.

4. Conclusions

For further assistance, please refer to the LISBON Laser Symposium 2024 website, or contact our staff at helpdesk@lisbon-lasersymposium.org.

	Column 1	Column 2	Column 3
Row 1	5	34	67
Row 2	6	45	<i>7</i> 5
Row 3	7	46	64
Row 4	8	56	53

Table 1. Example of a table. Caption in Palatino, font size 10, centered, Table, and table number bold.

Acknowledgements

The authors would like to acknowledge...

Nomenclature

a Acceleration [m s²]

F Force [N]

m Mass [kg]

References use the APA format. You can use Google Scholar to search for the reference, select "Cite" and there is a BibTeX option that you can copy and paste it directly into your bib file. You can cite works from a journal (Foucaut et al., 2004), book (Yarin et al., 2017), or book chapter (Armstrong, 1988), with \citep{} to include the reference next to the text or \citet{} to add the reference as part of the text, e.g., '...according to Panão et al. (2018)".

References

Armstrong, R. (1988). Laser-induced droplet heating. In *Optical effects associated with small particles* (pp. 201–275). World Scientific.

Foucaut, J.-M., Carlier, J., & Stanislas, M. (2004). Piv optimization for the study of turbulent flow using spectral analysis. *Measurement Science and Technology*, 15(6), 1046.

Panão, M., Costa, N., & Silva, A. (2018). Characterization of atomization mechanisms in airassisted multijet sprays. In 19th International Symposium on Applications of Laser and Imaging Techniques to Fluid Mechanics, Lisbon, Portugal.

Yarin, A. L., Roisman, I. V., & Tropea, C. (2017). *Collision phenomena in liquids and solids*. Cambridge University Press.